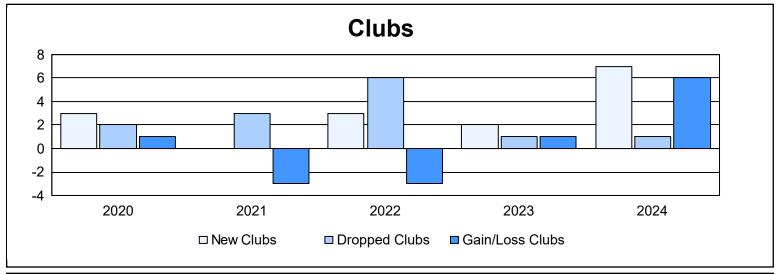
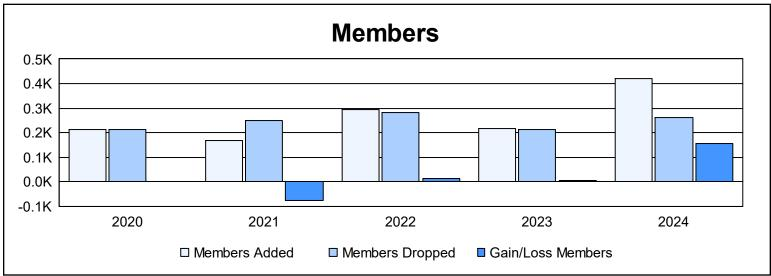
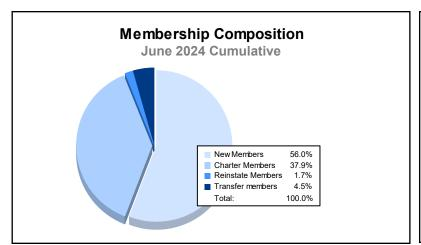
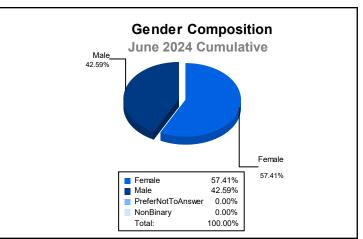
District 118 R As of June 2024 Cumulative

Year	New Clubs	Dropped Clubs	Gain/ Loss Clubs	New Members	Charter Members	Reinstate Members	Transfer Members	Total Member Added	Total Members Dropped	Gain/ Loss Members
2019-2020	3	2	1	73	108	25	7	213	211	2
2020-2021	0	3	-3	126	11	26	7	170	248	-78
2021-2022	3	6	-3	164	92	21	19	296	282	14
2022-2023	2	1	1	140	51	15	12	218	213	5
2023-2024	7	1	6	235	159	7	19	420	263	157
Average	3	3	0	148	84	19	13	263	243	20









MBR0065 Page 2 of 2 8/14/2024 5:23:27PM